







Swivel castor:

305002900M (03555440400100010805)



Technical data

Diameter		125 mm
Tread width		18 mm
Height		139 mm
Offset		39 mm
Stem size		32x40 M6 7 mm
Load capacity		135 kg

Wheel

Plastic wheel centre and hub guard matt white
RAL9003

Precision ball bearing

90° Shore A

Polyurethane tyre Grey RAL7005

Grey Top cap